ITFM#



GLO-RAY[®] HEATED DISPLAY CASES</sup> Models GRHD-2P, -3P, -4P, -2PD, -3PD, -4PD GRHDH-2P, -3P, -4P, -2PD, -3PD, -4PD

Hatco Glo-Ray[®] Heated Display Cases are designed for "show and sell" areas in any commercial foodservice operation.

Constructed of stainless steel and aluminum, they feature full view tempered glass sides and rollerless sliding doors. A metal sheathed element directs heat from above while the thermostatically-controlled base conducts heat from below. Incandescent display lights illuminate the cabinet interior.

Glo-Ray Heated Display Cases have an exclusive cool base construction. The infrared heating elements are guaranteed against burnout and breakage for two years.

All non-humidified models ship with a pan rail, 4" (102 mm) adjustable legs and factory attached 6' (1829 mm) cord and plug. Single side opening is standard with a double side opening, pan skirts, slant leg kit, Designer colors, and display sign holder optional.

FLEXIBILITY

The Glo-Ray Heated Display is perfect for hot food merchandising. An exclusive infrared heat pattern, combined with the heated base, keeps all food at that "just-made" taste and temperature longer.

The Single Shelf model is available in 2-, 3-, and 4-pan sizes, with either one or both sides opening. The Dual Shelf model has the added feature of an upper holding and display area with independent temperature control.

Models are also available with humidity to further extend the holding time of most foods. The humidity chamber has a 3- or 6-quart (3- or 6-liter) capacity, maintaining a moist environment for up to 8 hours.

OUALITY

The following features assure the finest performance for years to come:

- Tempered glass display with rollerless sliding doors.
- All models have prefocused infrared top heat directing heat to the outer edges of the holding surface where heat loss is the greatest.
- These warmers feature a thermostatically-controlled heated base.
- All models are shipped with 4" (102 mm) adjustable legs, 6' (1829 mm) cord and plug and pan rail (pan skirt on humidified models).
- Coated shatter-resistant incandescent lights brilliantly enhance product display while safeguarding food products from bulb breakage.

METAL SHEATHED HEATING ELEMENTS GUARANTEED AGAINST BURNOUT AND BREAKAGE FOR TWO YEARS, BLANKET ELEMENTS FOR ONE YEAR.



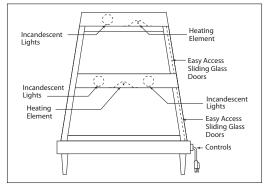
Equipment On Signage Program Hatcographics.com

Model GRHDH-2P with optional Designer color. double side opening, and accessory food pans





Model GRHD-4PD with optional mirrored glass doors and accessory food pans



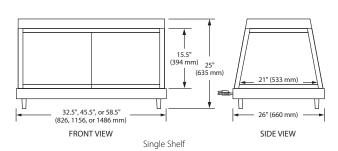


HATCO CORPORATION P.O. Box 340500 Milwaukee, WI 53234-0500 U.S.A. (800) 558-0607 • (414) 671-6350 • Fax (800) 543-7521 • Int'l. Fax (414) 671-3976 www.hatcocorp.com • E-mail: equipsales@hatcocorp.com Printed in U.S.A. Form No. GRHD Spec Sheet February 2012



GLO-RAY[®] HEATED DISPLAY CASES

Models GRHD-2P, -3P, -4P, -2PD, -3PD, -4PD GRHDH-2P, -3P, -4P, -2PD, -3PD, -4PD



SPECIFICATIONS Single Shelf

Model [†]	Watts	Width	Shipping Weight
GRHD-2P	940	32.5" (826 mm)	120 lbs. (54 kg)
GRHD-3P	1350	45.5" (1156 mm)	143 lbs. (65 kg)
GRHD-4P	1785	58.5" (1486 mm)	215 lbs. (98 kg)

Single Shelf with Humidity

Model [†]	Watts	Width	Shipping Weight
GRHDH-2P	1190	32.5" (826 mm)	125 lbs. (57 kg)
GRHDH-3P	1600	45.5" (1156 mm)	162 lbs. (74 kg)
GRHDH-4P★	2285	58.5" (1486 mm)	215 lbs. (98 kg)

Dual Shelf

Model [†]	Watts	Width	Shipping Weight
GRHD-2PD	1310	32.5" (826 mm)	150 lbs. (68 kg)
GRHD-3PD	1755	45.5" (1156 mm)	188 lbs. (86 kg)
GRHD-4PD★	2480	58.5" (1486 mm)	230 lbs. (104 kg)

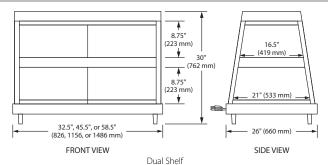
Dual Shelf with Humidity[‡]

Model [†]	Watts	Width	Shipping Weight	
GRHDH-2PD	1560	32.5" (826 mm)	175 lbs. (80 kg)	
GRHDH-3PD	2005	45.5" (1156 mm)	207 lbs. (94 kg)	
GRHDH-4PD★	2980	58.5" (1486 mm)	240 lbs. (109 kg)	

+ Model number indicates food pans unit will hold with same number of half-size pans for those units with a top shelf, i.e., 2P (two pans). "D" indicates dual shelf pans fo model.

★ 30 amp circuit required on 120 volt models.

⁺ Humidity on bottom shelf only.



DIMENSIONS

GRHD, GRHDH Single Shelf Models: 32.5", 45.5", or 58.5"W x 26"D x 25"H w/legs

(826, 1156, or 1486 x 660 x 635 mm).

GRHD, GRHDH Dual Shelf Models: 32.5", 45.5", or 58.5"W x 26"D x 30"H w/legs

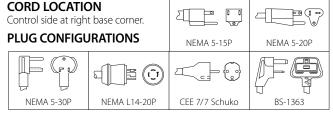
(826, 1156, or 1486 x 660 x 762 mm).

Water Pan Capacity: 2-pan and 3-pan models - 3 quarts (3 liters). 4-pan models - 6 quarts (6 liters).

VOLTAGE

Model	Voltage, Phase	Plug US	Plug CA
GRHD-2P	120, 1	NEMA 5-15P	NEMA 5-15P
GRHD-3P	120, 1	NEMA 5-15P	NEMA 5-15P
GRHD-4P	120, 1	NEMA 5-15P	NEMA 5-20P
GRHDH-2P	120, 1	NEMA 5-15P	NEMA 5-15P
GRHDH-3P	120, 1	NEMA 5-15P	NEMA 5-20P
GRHDH-4P	120, 1	NEMA 5-30P	NEMA 5-30P
GRHDH-4P	120/208-240, 1	NEMA L14-20P	NEMA L14-20P
GRHD-2PD	120, 1	NEMA 5-15P	NEMA 5-15P
GRHD-3PD	120, 1	NEMA 5-15P	NEMA 5-20P
GRHD-4PD	120, 1	NEMA 5-30P	NEMA 5-30P
GRHDH-2PD	120, 1	NEMA 5-15P	NEMA 5-20P
GRHDH-3PD	120, 1	NEMA 5-20P	NEMA 5-30P
GRHDH-4PD	120, 1	NEMA 5-30P	N/A
GRHDH-4PD	120/208-240, 1	NEMA L14-20P	NEMA L14-20P

Export voltages available.



OPTIONS (NOT FOR RETROFIT)

Designer Colors: Warm Red, Black, Gray Granite, White Granite, Navy Blue, Hunter Green, Antique Copper

- Double Side Opening
- Den Skirts (Pan skirts on bottom shelf standard on humidified models)
- □ Flip-up Doors in lieu of Sliding Doors
- □ 7.5" (191 mm) Sneeze Guards in lieu of Sliding Doors

- Mirrored Glass Doors on Server's Side
- □ Halogen Bulbs in lieu of Standard Display Lights

ACCESSORIES

- □ Slant Leg Kit (Non-humidified models)
- Display Sign Holder (Sign not included)
- Stainless Steel Food Pans
- Wire Trivets

PRODUCT SPECS Heated Display Case

The infrared Heated Display Case shall be a Glo-Ray® Model ... as manufactured by the Hatco Corporation, Milwaukee, WI 53234 U.S.A. With 24/7 parts and service assistance (U.S. and Canada only), the Display Case shall be rated at ... watts, ... volts and be ... inches (millimeters) in

overall width. It shall consist of a thermostatically-controlled heated base, full view tempered glass sides, and incandescent display lights. The infrared heating element shall be tubular metal sheathed and the warmer shall have a 6' (1829 mm) cord with plug attached. Accessories shall include slant leg kit, display sign holder (sign not included), stainless steel food pans, and wire trivets.

HATCO CORPORATION P.O. Box 340500 Milwaukee, WI 53234-0500 U.S.A. • (800) 558-0607 • (414) 671-6350 Fax (800) 543-7521 • Int'l. Fax (414) 671-3976 • www.hatcocorp.com • E-mail: equipsales@hatcocorp.com