

The clean solution



DV 80.2

HOT WATER SANITIZING DOOR-TYPE DISHWASHER

Special Features:

- Auto Safe temperature control system Guarantees 180°F (82°C) sanitizing final rinse temperature, regardless of incoming water temperature
- MIKE 2 electronic control system advanced micro-computer technology for service diagnostics and end-user dishmachine settings. Includes one-touch operation, one-touch selection of three different cycle lengths, automatic temperature monitoring with digital display, and advanced service diagnostics
- Automatic push-handle cycle start
- Active Plus filtration system Double filtration of wash water removes food soil, improves washing efficiency and saves detergent while easing cleaning chores
- Soft Start wash pump Protects dishes and glasses from chipping or breaking
- Aqua-Stop Automatically stops machine operation and turns off the external fill valve if an internal leak is detected
- **Built-in booster heater with power rinse pump** Guarantees constant final rinse pressure and temperature for consistent, outstanding results

Standard Features:

- ENERGY STAR Qualified
- Capacity 61 racks per hour
- Water consumption 0.74 gallons (2.8 liters) per rack
- Double-wall construction keeps heat inside the machine, reducing energy consumption and heat loss into the dishroom environment
- Variable programmed time cycles 59, 90 and 210 seconds
- Fully automatic automatic fill, automatic start, and automatic reset
- Pumped drain for both floor and wall drain applications
- Machine shutdown activates an automatic rinse of the wash chamber to ease cleaning
- Stainless steel non-clogging wash and rinse arms
- Sloped ceiling is safer for the user and prevents dripping of soiled water onto sanitized ware
- Front mounted controls with digital temperature displays
- 1 Hp (0.75 kW) wash pump
- 304 and 316L stainless steel construction for corrosion resistance
- Type A air gap system eliminates need for vacuum breaker

- Easily accessible detergent and rinse aid ports for fast and easy chemical dispenser installation
- Field-convertible for use in either straight-through or corner applications

Options:

- Waste Air Heat Recovery System reclaims machine heat as free energy to preheat the incoming rinse water. This conserves energy and permits operation without a ventilation hood.*
- Built-in liquid detergent and rinse aid pumps
- Flanged, bolt-down feet
- External vent fan control
- Drain water tempering kit (installed by others)
- Drain water tempering kit (factory-installed)

This dishwasher is compliant with the Reduction of Lead in Drinking Water Act (2011) amendment to the Safe Drinking Water Act (SDWA).









^{*} Subject to local code requirements.

Dimensions - without Waste Air Heat Recovery System

18 3/4" (476mm)

25 3/16" (640mm)

(845mm) table lip-in height

34"

6 1/2" (165mm)

77 15/16" (1980mm)

59 3/16" (1503mm)



Electrical terminal block

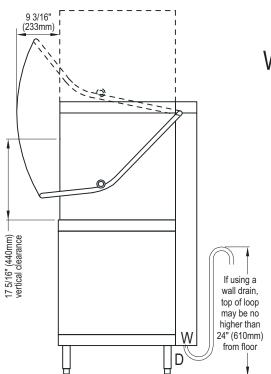
Strain relief provided at lower rear of machine. Adequate slack in the wiring should be provided to allow the machine to be moved for servicing.

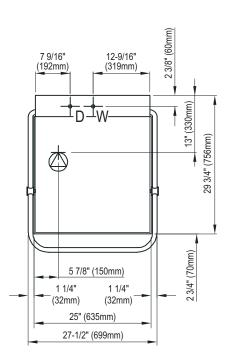
W Fresh water connection

3/4" female garden hose supply connection is provided. If using supplied external Y-strainer, female garden hose adapter may be removed to provide 1/2" NPT male or 3/4" NPT female connection as required. Supplied hose is 4' 7" (2616mm) in length.

) Drain connection

Requires indirect connection to 1-1/2" (38mm) drain pipe (wall or floor). Supplied hose is 4' 7" (2616mm) long and should be cut to appropriate length at time of installation to allow machine to be repositioned for servicing.



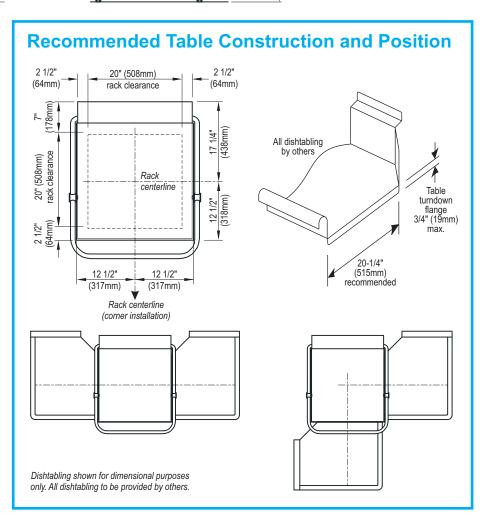


© © @ @@

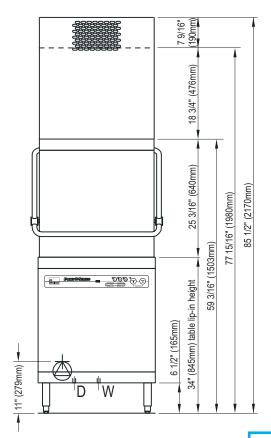
→ 11" (279mm)

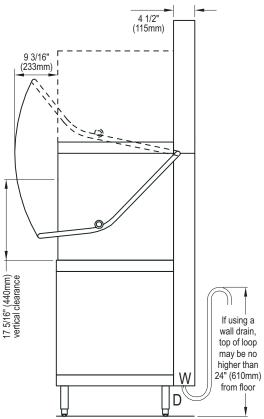
D W

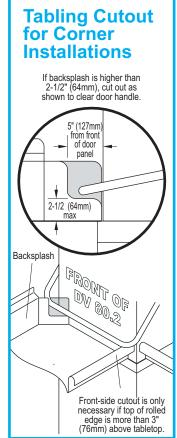
All dimensions from floor +/- 1/2" (13mm) due to adjustable feet.

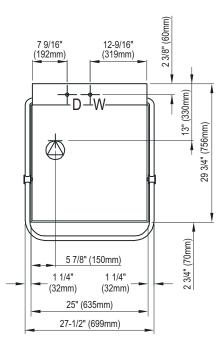


Dimensions - with Waste Air Heat Recovery System





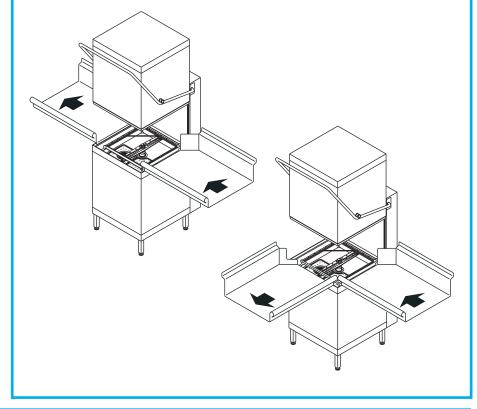




All dimensions from floor +/- 1/2" (13mm) due to adjustable feet.

Corner Installations

The DV 80.2 (with, or without, the optional Waste Air Heat Recovery System) is field-convertible from straight-through to corner application in minutes, without additional parts.



Technical Specifications

Ontimum Canaci	tv.			
Optimum Capacity: Racks per hour				
Dishes per hour				
Glasses per hour				
Optimum Cycle	Γime (Seconds):			
Wash cycle				
Rinse cycle				
Total cycle:	y cycle (with waste	: All fleat Recovery	3ysterri) 30	
	b		59	
		ery System		
Water Requireme	ents:	3		
Incoming Wat	ter Temperature:			
Standard 140°F (60°C) optimun				
With Waste Air Heat Recovery System 70°F (21°C) maximur				
Recommended Water Hardness 1-6 grains per U.S. gal Water Consumption per Rack 0.74 gals. (2.80 liters)				
Water Consumption per Hour (max) 45.14 gals. (2.00 liter:				
Flow Pressure				
Incoming Wat	erline		4" garden hose	
		7/8" ID, 1-1/8" C		
Maximum dra	nin flow rate	15 gals. (56.8 lit	ters) per minute	
Required Operat				
,	·		. 180°F (82°C)	
Tank Capacities:				
147 LT L		F 04	1 (00 !!!)	
		5.81		
Booster Heat	er	5.81 2.77 g		
Booster Heat Electrical Requir	er ements:	2.77 g	als. (10.5 liters)	
Booster Heat Electrical Requir Wash Tank H	er ements: eat	2.77 g	als. (10.5 liters)	
Booster Heat Electrical Requir Wash Tank H Booster Heat	er ements: eat er	2.77 g	als. (10.5 liters) 6 kW 9 kW	
Booster Heat Electrical Requir Wash Tank H Booster Heat Wash Pump.	erements: eater	2.77 g	als. (10.5 liters) 6 kW 9 kW 1 HP (0.75 kW)	
Booster Heat Electrical Requir Wash Tank H Booster Heat Wash Pump.	erements: eatererer		als. (10.5 liters)	
Booster Heat Electrical Requir Wash Tank H Booster Heat Wash Pump . Drain Pump . Electrical supply	erements: eatererPeak load ampacity		als. (10.5 liters)	
Booster Heat Electrical Requir Wash Tank H Booster Heat Wash Pump . Drain Pump . Electrical supply 208-230V/	erements: eaterererer		als. (10.5 liters)	
Booster Heat Electrical Requir Wash Tank H Booster Heat Wash Pump . Drain Pump . Electrical supply 208-230V/ 60Hz/1 Ph	erements: eaterererererererererererereredererexerexerexerexerexerexerexerex		als. (10.5 liters)	
Booster Heat Electrical Requir Wash Tank H Booster Heat Wash Pump . Drain Pump . Electrical supply 208-230V/ 60Hz/1 Ph 208-230V/	ereateateak load ampacity 64.8A @ 208V71.0A @ 230V50.1A @ 208V		als. (10.5 liters)	
Booster Heat Electrical Requir Wash Tank H Booster Heat Wash Pump . Drain Pump . Electrical supply 208-230V/ 60Hz/1 Ph 208-230V/ 60Hz/3Ph	erements: eater		als. (10.5 liters)	
Booster Heat Electrical Requir Wash Tank H Booster Heat Wash Pump . Drain Pump . Electrical supply 208-230V/ 60Hz/1 Ph 208-230V/ 60Hz/3Ph 460V/60Hz/3Ph	erements: eater		als. (10.5 liters)	
Booster Heat Electrical Requir Wash Tank H Booster Heat Wash Pump . Drain Pump . Electrical supply 208-230V/ 60Hz/1 Ph 208-230V/ 60Hz/3Ph 460V/60Hz/3Ph Dimensions:	erements: eaterereak load ampacity 64.8A @ 208V 71.0A @ 230V 50.1A @ 230V 54.8A @ 230V 26.7A @ 460V		als. (10.5 liters)	
Booster Heat Electrical Requir Wash Tank H Booster Heat Wash Pump . Drain Pump . Electrical supply 208-230V/ 60Hz/1 Ph 208-230V/ 60Hz/3Ph 460V/60Hz/3Ph Dimensions: Width	ereateater		als. (10.5 liters)	
Booster Heat Electrical Requir Wash Tank H Booster Heat Wash Pump. Drain Pump. Electrical supply 208-230V/ 60Hz/1 Ph 208-230V/ 60Hz/3Ph 460V/60Hz/3Ph Dimensions: Width Depth	ereateater		als. (10.5 liters)	
Booster Heat Electrical Requir Wash Tank H Booster Heat Wash Pump. Drain Pump. Electrical supply 208-230V/ 60Hz/1 Ph 208-230V/ 60Hz/3Ph 460V/60Hz/3Ph Dimensions: Width Depth Height	erements: eater		als. (10.5 liters)	
Booster Heat Electrical Requir Wash Tank H Booster Heat Wash Pump. Drain Pump. Electrical supply 208-230V/ 60Hz/1 Ph 208-230V/ 60Hz/3Ph 460V/60Hz/3Ph Dimensions: Width Depth Height Standard	erements: eater		als. (10.5 liters)	
Booster Heat Electrical Requir Wash Tank H Booster Heat Wash Pump . Drain Pump . Electrical supply 208-230V/ 60Hz/1 Ph 208-230V/ 60Hz/3Ph 460V/60Hz/3Ph Dimensions: Width Depth Height Standard With Walnside Cleara	ereater		als. (10.5 liters)	
Booster Heat Electrical Requir Wash Tank H Booster Heat Wash Pump . Drain Pump . Electrical supply 208-230V/ 60Hz/1 Ph 208-230V/ 60Hz/3Ph 460V/60Hz/3Ph Dimensions: Width Depth Height Standard With Wall Clearance	ereateat		als. (10.5 liters)	
Booster Heat Electrical Requir Wash Tank H Booster Heat Wash Pump . Drain Pump . Electrical supply 208-230V/ 60Hz/1 Ph 208-230V/ 60Hz/3Ph 460V/60Hz/3Ph Dimensions: Width Depth Height Standard With Wa Inside Cleara Wall Clearand Machine / Shipp	ereateat		als. (10.5 liters)	
Booster Heat Electrical Requir Wash Tank H Booster Heat Wash Pump . Drain Pump . Electrical supply 208-230V/ 60Hz/1 Ph 208-230V/ 60Hz/3Ph 460V/60Hz/3Ph Dimensions: Width Depth Height Standard With Wa Inside Cleara Wall Clearand Machine / Shipp Shipping Weig	ereateateateak load ampacity 64.8A @ 208V 71.0A @ 230V 50.1A @ 230V 26.7A @ 460V 26.7A @ 460V oteetetetetet		als. (10.5 liters)	
Booster Heat Electrical Requir Wash Tank H Booster Heat Wash Pump . Drain Pump . Electrical supply 208-230V/ 60Hz/1 Ph 208-230V/ 60Hz/3Ph 460V/60Hz/3Ph Dimensions: Width Depth Height Standard With Wa Inside Cleara Wall Clearand Machine / Shipp Shipping Weig	ereateateateak load ampacity 64.8A @ 208V 71.0A @ 230V 50.1A @ 230V 26.7A @ 460V 26.7A @ 460V oteetetetetet		als. (10.5 liters)	

This machine may not pass through standard doorways without machine disassembly or doorway modification. Check all dimensions carefully prior to ordering, or contact MEIKO at *sales@meiko.us* for assistance.

Specification

DV 80.2	Item Number	

Unit will be an NSF and ETL-listed MEIKO DV 80.2 hot water sanitizing door type dishwasher.

Operating voltage will be:

- 208-230 V / 60 Hz / 1 Ph
- ___ 208-230 V / 60Hz / 3 Ph
- 460 V / 60 Hz / 3 Ph

Unit will have front mounted microcomputer controls and utilize 0.74 gallons (2.8 liters) fresh rinse water per cycle. Unit will have an automatic push-handle cycle start feature. Unit will utilize a fresh water pumped rinse for constant rinse pressure and temperature every cycle. Unit will have integral wash tank soil removal system to maintain clean wash water. Unit will have built-in temperature safeguards to guarantee final rinse temperature meets minimum 180°F (82°C) requirement. Wash pump will be equipped with a soft start feature to reduce risk of chipped or broken ware. Unit will incorporate features to stop operation and turn off external fill valve if an internal leak is detected.

Unit will have variable time cycles for heavier than normal soil loads. Standard cycle length will be 59 seconds. Minimum cycle length for units equipped with optional Waste Air Heat Recovery System will be 89 seconds.

"Auto Safe" Feature

The DV 80.2 guarantees that the minimum NSF 180°F (82°C) sanitizing final rinse temperature is achieved regardless of the incoming water temperature, even if connected to a cold water line, by automatically extending the wash cycle (if necessary) to provide additional heating time. Listed rack capacity assumes use of recommended 140°F (60°C) water supply. Exact rack capacity is dependent upon the incoming water temperature and on the electrical supply voltage.

Note: All specifications are subject to change without notice based on MEIKO's dedicated product improvement program.

This dishwasher is compliant with the Reduction of Lead in Drinking Water Act (2011) amendment to the Safe Drinking Water Act (SDWA).







